



easy handling & oerfect control

living on one level & luxurious comfort

safety & seaworthiness

handcrafted quality & high-tech









living on one level & luxurious comfort

living on one level & luxurious comfort















living on one level & luxurious comfort









easy handling & perfect control







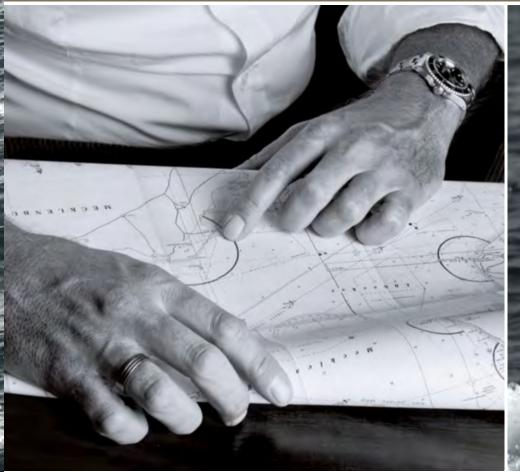






easy handling & perfect control







Safety & seaworthiness














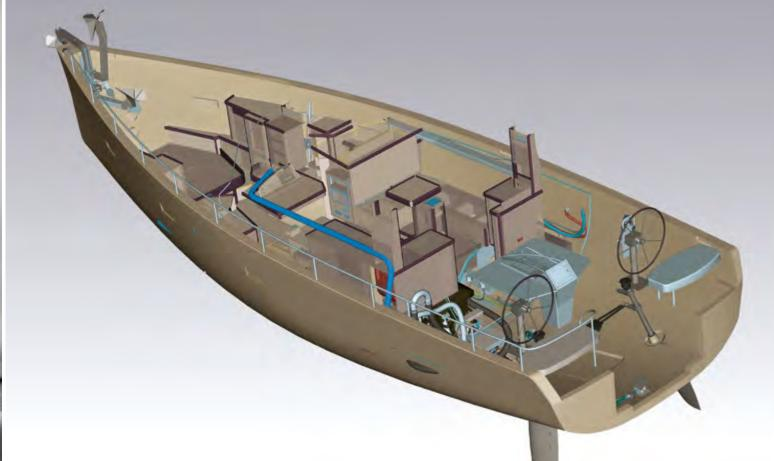
safety & seaworthiness



The Moody DS45 is a true ocean cruising yacht offering you safe and comfortable blue water sailing. Her design incorporates a high degree of seaworthiness and independence. Highlights include exceptional refrigeration, water and diesel capacities, coach roof windows made of strong security glass, a solid watertight bulkhead in the bow and much more besides.








handcrafted quality & high-tech

handcrafted quality & high-tech







traditional values

& modern design
harmoniously combined

solid woods of your choice plus a classic teak deck where handcrafted solidity meets modern design.

Maritime requirements such as the solid and spacious nav

Maritime requirements such as the solid and spacious nav station and a table with wooden rails are in perfect harmony with the carefully designed lighting gear in the saloon.

hull & waterline

hull - gelcoat colours

standard - Off White

waterline — gelcoat colours

standard – Moody Gi

option – Off White

option – Azure Grey

option – Lago Grey

option - Classic Dark Blue

option hull & waterline — painted

The hull and waterline can be painted in almost every colour according to the Alexseal Yacht Coating Selection. Please ask your dealer.

Cloud White

Whisper Gre

Dark Grey Flag Blue

Sunfast Red

Teal

Moon Dust








colours & materials make it yours









ELVSTRØM high-end-performance sails



FUSION MS-AV700i Multimedia radio, CD/DVD Player, VHF, AUX, USB incl. colour display





2 High-end 2-way speakers in saloon



2 High-end 2-way speakers in cockpit



FUSION MS-UNIDOCK docking station for iPod/iPhone, USB, Android



FUSION MS-NRX200 remote control in cockpit



WLAN access point







Raymarine E95 GPS chartplotter at cockpit table, incl. plotter housing



Raymarine 260 VHF incl. 2nd wireless handset



Antenna splitter for NMEA engine information VHF, FM, and AIS interface for chartplotter



Autopilot, Raymarine evolution



2 Raymarine i70 multifunction displays, one near each helm position, incl. windtransducer



Raymarine GS125 high end glass bridge GPS chartplotter at helm position, upgrade

Raymarine 260 VHF incl. 2nd wireless handset



Raymarine Autopilot display at chart table



Autopilot, Raymarine evolution



NMEA engine information interface for chartplotter


entertainment package plus

Raymarine basic

navigation packages

Raymarine plus upgrade







cabin concept & specifications

LOA 13.72 m | 45'00"

LWL 12.93 m | 42'42"

Beam 4.57 m | 14'12"

Draft 1.99 m | 6'34"

Draft optional 1.65 m | 5'15"

Displacementapprox. 14.0 t | approx. 30,864 lbBallastapprox. 4.3 t | approx. 9,479 lbEngineVolvo D3-110 78 kW / 106 HPFresh waterapprox. 800 | 175 US galFuel tankapprox. 600 | 131 US gal

CE Certificate A (ocean)

Mast length above WL 21.8 m

Main Main

 Main
 approx. 62.00 m² | 667 sq ft

 Jib
 approx. 36.00 m² | 387 sq ft

 Total sail area
 approx. 98.00 m² | 1,054 sq ft

Rig WL 24.05 m | 78'10,9"

I 19.60 m | 64'4" J 5.10 m | 16'9" P 18.34 m | 60'2" E 6.00 m | 19'8"

Design Dixon Yacht Design | Watervision

Interior Design Unlin



